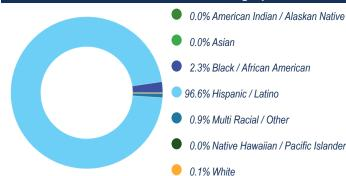


ANTONIA PANTOJA CHARTER SCHOOL

2021-22 SCHOOL PROGRESS REPORT ON **EDUCATION AND EQUITY**

School Code | 3395 Sector | Charter Network | Charters Principal Name | Sandra Gonzalez Address I 4101 N American St Phone | - Website | pantojacharter.org/ Report Type | K-8 School Grades in Report | K-8 Admissions Category | Citywide Turnaround Model I N/A Receives HS Report | No Oct 1 Enrollment | 684

Student Enrollment and Demographics



735

Total Number of Students Served for 10+ Davs Over the Year

13.2%

30.6%

% Students with IEPs

% English Learners

84.2%

% Economically Disadvantaged

Student Attendance

40.3%

% Students Attending at Least 95% of Instructional Days

67.2%

% Students Attending at Least 90% of Instructional Days

Level 5

Score Level

Performance

At or Above Target in 1 out of 8 Eligible Metrics 12.5 %

Improvement

Insufficient Data for Score

Goal Performance (All Students)

GOAL 1 | PSSA ELA % of Students Proficient or Advanced (Grades 3-8)

Score: 27.5 %

-15.0 pts from 2021-2022 target

NOT MEETING

no data prior year

GOAL 2 | PSSA ELA % of Students Proficient or Advanced (Grade 3)

Score: 27.1 %

-12.2 pts from 2021-2022 target

NOT MEETING

no data prior year

GOAL 3 | PSSA Math % of Students Proficient or Advanced (Grades 3-8)

Score: 6.6 %

-22.1 pts from 2021-2022 target

NOT MEETING

no data prior year

Meeting Target

Not Meeting Target

American Indian / Alaskan Native

Insufficient Data Insufficient Data

Asian

Insufficient Data for Score

Performance

for Score

Insufficient Data for Score

Improvement

for Score

Level

Black / African American

Insufficient Data for Score

Insufficient Data for Score

Hispanic / Latino

Insufficient Data for Score

Insufficient Data for Score

Multi Racial / Other

Insufficient Data for Score

Insufficient Data for Score

Native Hawaiian / Pacific Islander

Insufficient Data for Score

Insufficient Data for Score

White

Insufficient Data for Score

Insufficient Data for Score

English Learners

Insufficient Data for Score

Insufficient Data for Score

Students with IEPs

Insufficient Data for Score

Insufficient Data for Score

Economically Disadvantaged

Insufficient Data for Score

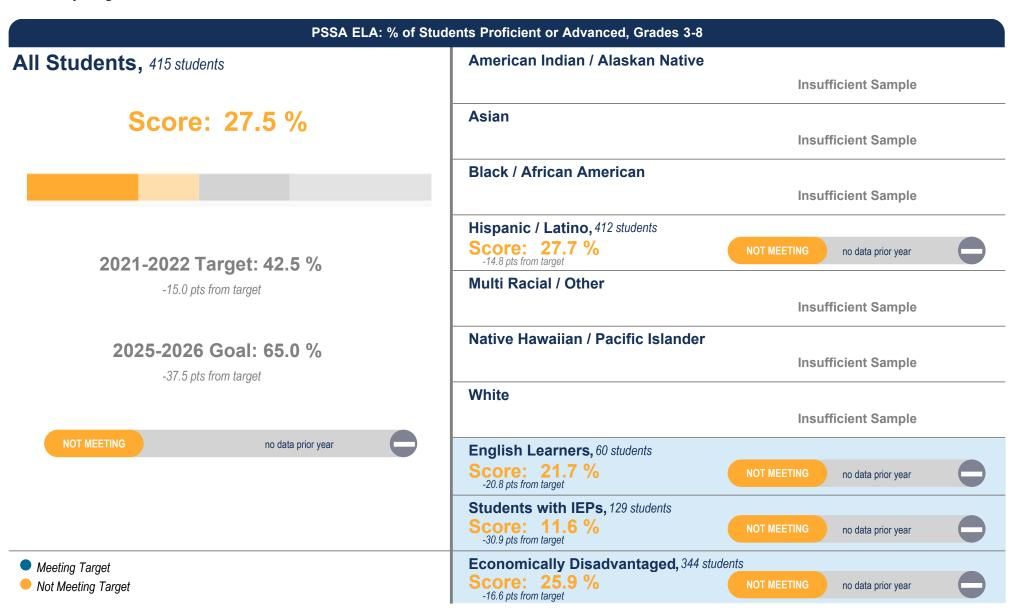
Insufficient Data for Score

Reading/ELA: Every Student Reads On or Above Grade Level

Goal 1 - Reading Grades 3-8

School Code | 3395 School Name | Antonia Pantoja Charter School

Goal 1: The percentage of students in grades 3-8 who are proficient on the state ELA assessment will grow from 35.7% in August 2019 to 65.0% by August 2026

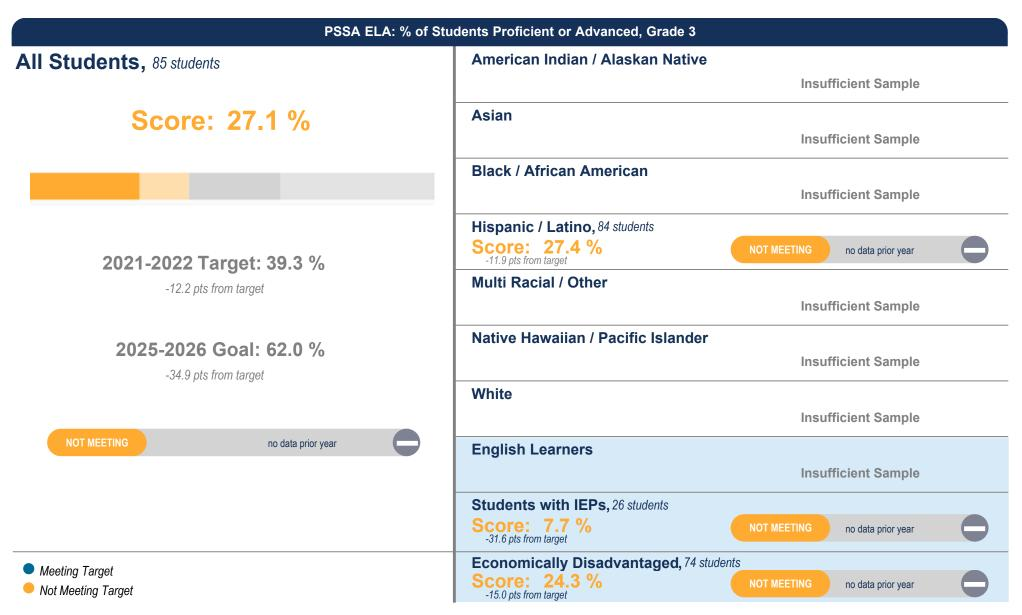


Reading/ELA: Every Student Reads On or Above Grade Level

Goal 2 - Reading Grade 3

School Code | 3395 School Name | Antonia Pantoja Charter School

Goal 2: The percentage of 3rd grade students who are proficient on the state ELA assessment will grow from 32.5% in August 2019 to 62.0% by August 2026

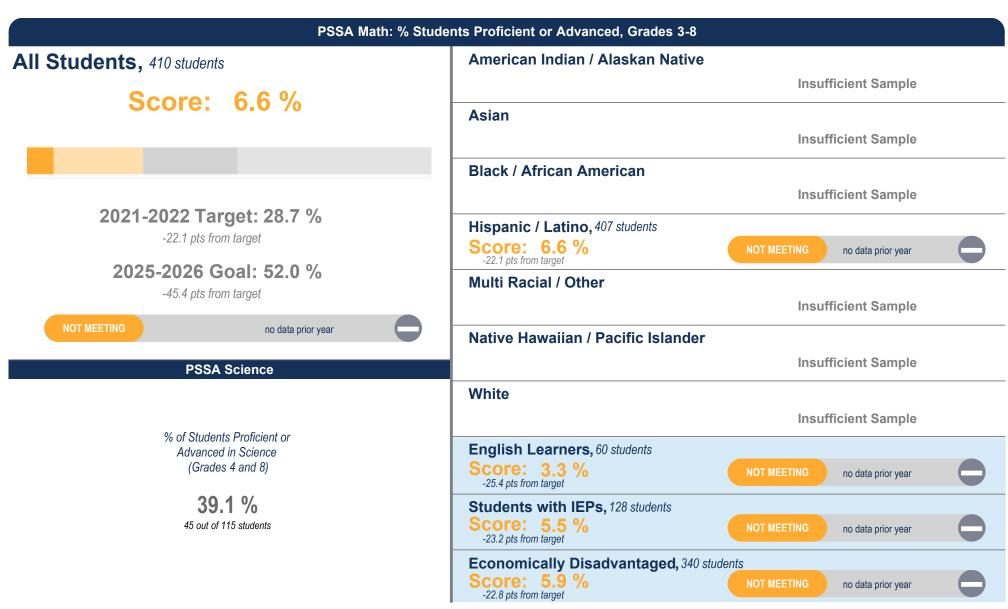


Math & Science: Every Student Performs On or Above Grade Level

Goal 3 - Math Grades 3-8

School Code | 3395 School Name | Antonia Pantoja Charter School

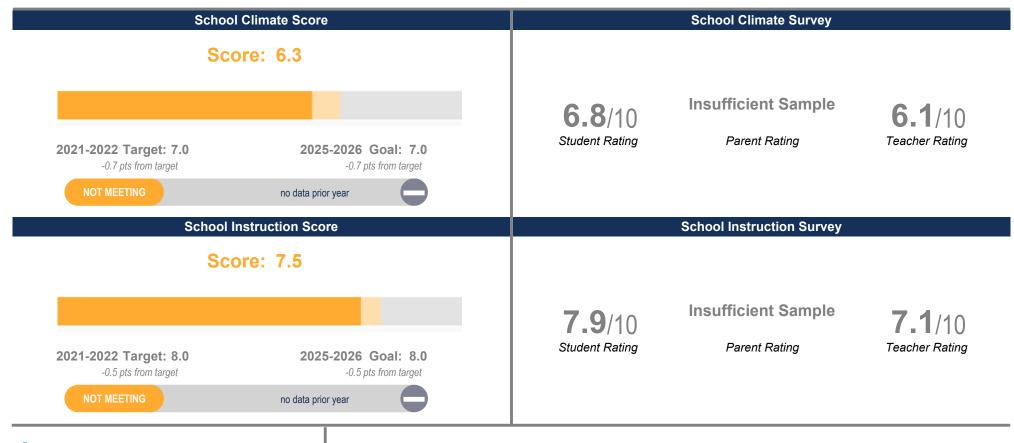
Goal 3: The percentage of students in grades 3-8 who are proficient on the state Math assessment will grow from 21.6% in August 2019 to 52.0% by August 2026



Guardrail 1 - Welcoming and Supportive Schools

School Code | 3395 School Name | Antonia Pantoja Charter School

Guardrail 1: Every school will be a safe, welcoming and healthy place where our students, staff and community want to be and learn each day. This means that our schools will be: 1) environmentally safe and clean; and 2) spaces with inclusive climates that provide students with access to robust social, emotional, and mental health supports.



Meeting Target

Not Meeting Target



School Has at Least 2 Behavioral/Mental Health Support FTEs per 500 Students

Guardrail 1 - Welcoming and Supportive Schools

School Code | 3395 School Name | Antonia Pantoja Charter School

Guardrail 1: Every school will be a safe, welcoming and healthy place where our students, staff and community want to be and learn each day. This means that our schools will be: 1) environmentally safe and clean; and 2) spaces with inclusive climates that provide students with access to robust social, emotional, and mental health supports.

% of Students Attending at	Least 95% of Instructional Days	% of Students Atte	% of Students Attending		
tudents: 735 Students		Greater Than 95% of Instructional Days	40.3 %		
Score: 40.3 %		90-95% of Instructional Days	26.9 %		
		85-90% of Instructional Days	15.8 %		
2021-2022 Target: 52.9 % -12.6 pts from target	2025-2026 Goal: 60.0 % -19.7 pts from target	80-85% of Instructional Days	7.8 %		
NOT MEETING	no data prior year	Less than 80% of Instructional Days	9.3 %		
% of Students Attending at	Least 90% of Instructional Days	Additional Metri	ics		
tudents: 735 Students Scor	e: 67.2 %	Not Applicable	Not Applicable		
		% of Teachers Attending at Least 95% of Work Days (Cumulative)	Teacher Annual Retention		
	2025-2026 Goal: 94.0 %	Not Applicable	Not Applicable		
2021-2022 Target: 82.3 % -15.1 pts from target	2025-2026 Goal: 94.0 % -26.8 pts from target				



Guardrail 2 - Enriching and Well-rounded School Experiences

Guardrail 3 - Partnering with Parents / Family Members

School Code | 3395 School Name | Antonia Pantoja Charter School

Guardrail 2: Every student will have a well-rounded education with co-curricular opportunities, including arts and athletics, integrated into the school experience.

Guardrail 3: Every parent and guardian will be welcomed and encouraged to be partners in their child's school community.

% of Students Participating in Visual / Performing Arts **School Relationship Score** % of Students Participating in Visual / Performing Arts **Insufficient Sample** 100.0 % 646 out of 646 students **Additional Metrics Not Applicable** School Has a SAC/Parent Advisory Group **Not Applicable** School Has a SAC/Parent Advisory Group That Meets Regularly **Not Applicable** Meeting Target Number of SAC/Parent Advisory Group Not Meeting Target Meetings

Guardrail 4 - Addressing Racist Practices

School Code | 3395 School Name | Antonia Pantoja Charter School

Guardrail 4: Our students' potential will not be limited by practices that perpetuate systemic racism and hinder student achievement.

	Suspension Disproportionality			% of Students Receiving Zero Out-of-School Suspensions			
	% of Enrollment (Total Enrollment)		% of Suspensions Given to Each Subgroup	All Students: 735 Students			
All Students	(684)						
American Indian / Alaskan Native	0.0 %	(0)	0.0 %	98.2 %			
Asian	0.0 %	(0)	0.0 %				
Black / African American	2.3 %	(16)	0.0 %	2021-2022 Target: 3.2 pts above tar		2025-2026 Goa 3.2 pts abov	
Hispanic / Latino	96.6 %	(661)	100.0 %	MEETING		no data prior year	
Multi Racial / Other	0.9 %	(6)	0.0 %	2026 GOAL		no data phor year	
Native Hawaiian / Pacific Islander	0.0 %	(0)	0.0 %	% of Students Qu	alified to Attend Cr	iteria-Based H	ligh Schools
White	0.2 %	(1)	0.0 %	All Students	Black / African Americ		Hispanic / Latino
English Learners	13.2 %	(90)	6.3 %	Not Applicable	Not Applicab		ot Applicable
Students with IEPs	30.6 %	(209)	37.5 %				
Economically Disadvantaged	84.2 %	(576)	81.3 %	Meeting TargetNot Meeting Target			